

How to get the most out of your new Elsevier Open Access Platform



3 Steps to your Elsevier Open Access Platform

- 1. Accessing your open access platform
- 2. Managing your platform
- 3. How we can support you

Empowering Knowledge[™]



3 Steps to your Elsevier Open Access Platform

- 1. Accessing your open access platform
- 2. Managing your platform
- 3. How we can support you

Empowering Knowledge[™]





Open Access Platform

Managing APC requests made easy!

Welcome to **Elsevier Open Access Platform**. Here's how it works:

The main benefits when using the platform are:

1

When there are new requests you'll receive a notification in your mailbox.

2

On the platform you'll be provided with all relevant data (such as DOI-link, author credentials, journal and more) to effectively validate requests.

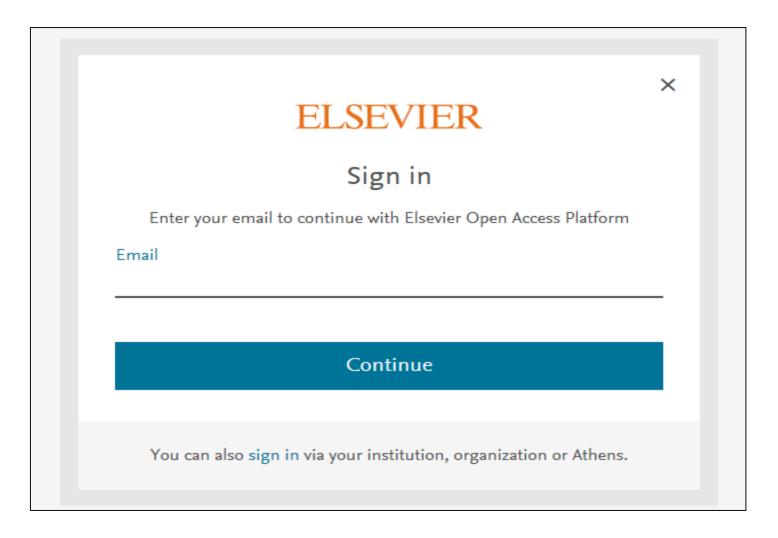
3

You can then accept or reject the request. You can also notify the author on decisions made.

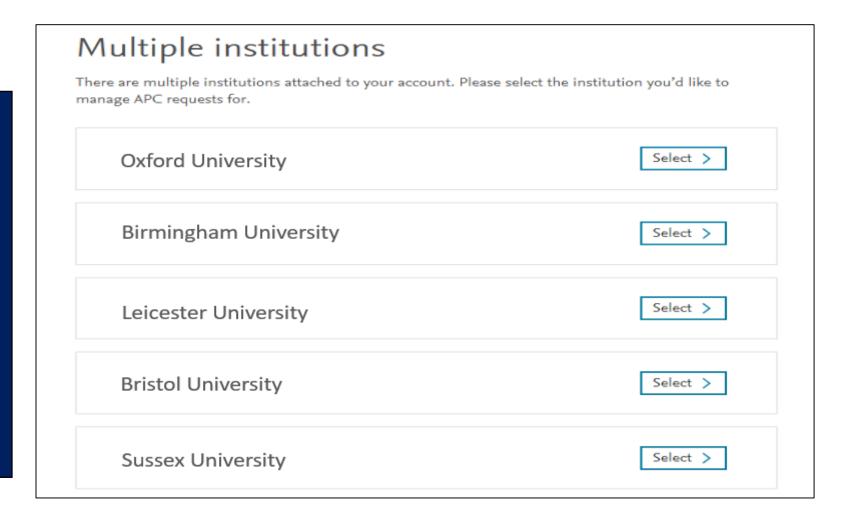
Sign in >



Use your institutional email and the password provided by Elsevier to access the platform.




If you are supporting multiple **institutions** then these will be listed here. Click on the relevant account to view the author publication charges (APC) request.





Your home page menu provides you access and the option to manage:

- Pending Requests
- 2. Archived Requests
- 3. Account Settings



3 Steps to your Open Access Platform

- 1. Accessing your Open Access Platform
- 2. Managing your Platform
 - Accepting Requests
 - Rejecting Requests
 - Managing Archived Requests
 - Account Settings
- How we can support you

Empowering Knowledge[™]



Email notifications are sent to you reminding you to access your Open Access Portal

Your open access platform allows you to manage any author publishing charges (APC)



Any pending requests will be highlighted. These require your acceptance or rejection



Dear Sir/Madam

Please approve, in the Elsevier Open Access Platform, the Article Publishing Charge for the following article:

- Title Characterising the two-phase flow and mixing performance in a gas-mixed anaerobic digester: importance for scaled-up applications
- By Abhinav Apoorva
- PII number S0300571218306365

To access the Elsevier Open Access Platform, please follow this link eoap.elsevier.com/dashboard/.

If you require assistance, please contact our Researcher Support team.

Kind regards

Researcher Support

ELSEVIER

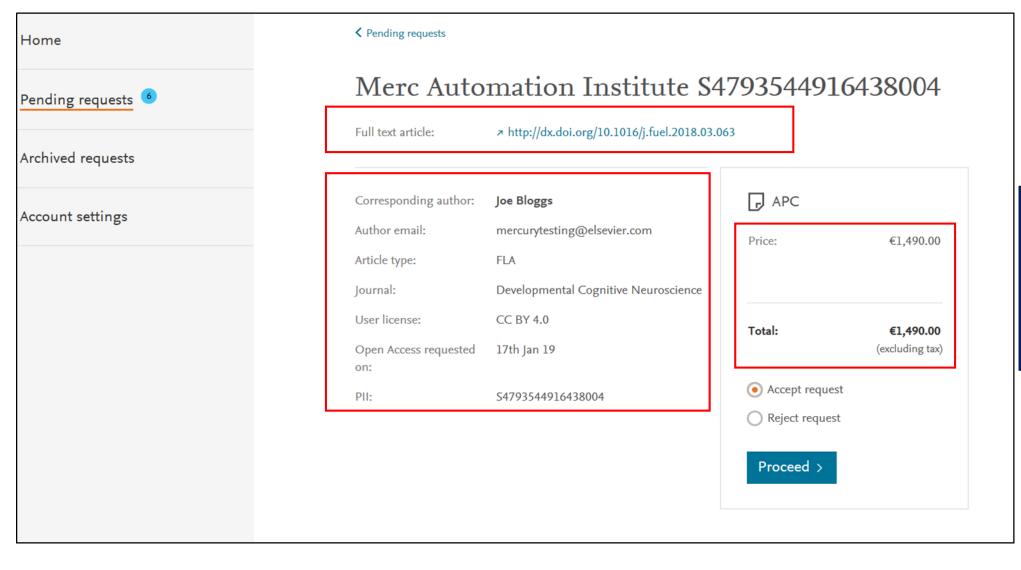


Sym

Click on the article title to proceed to next step



Click on Pending request to view all submissions requiring your attention



The article publishing charge will be indicated in the relevant currency.



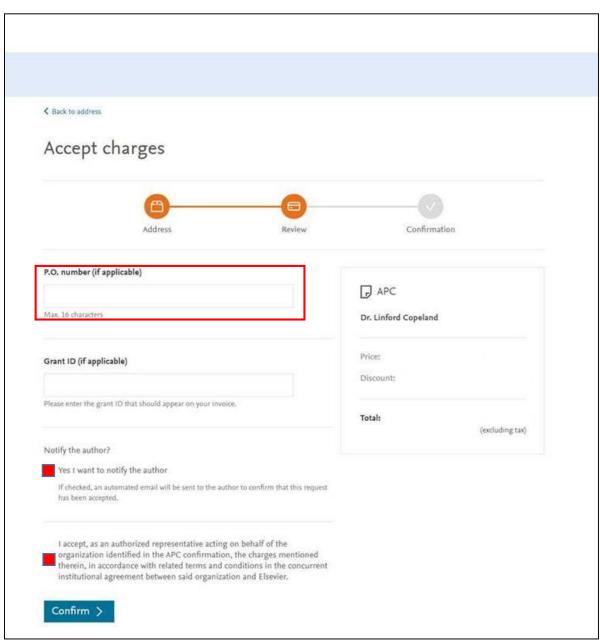


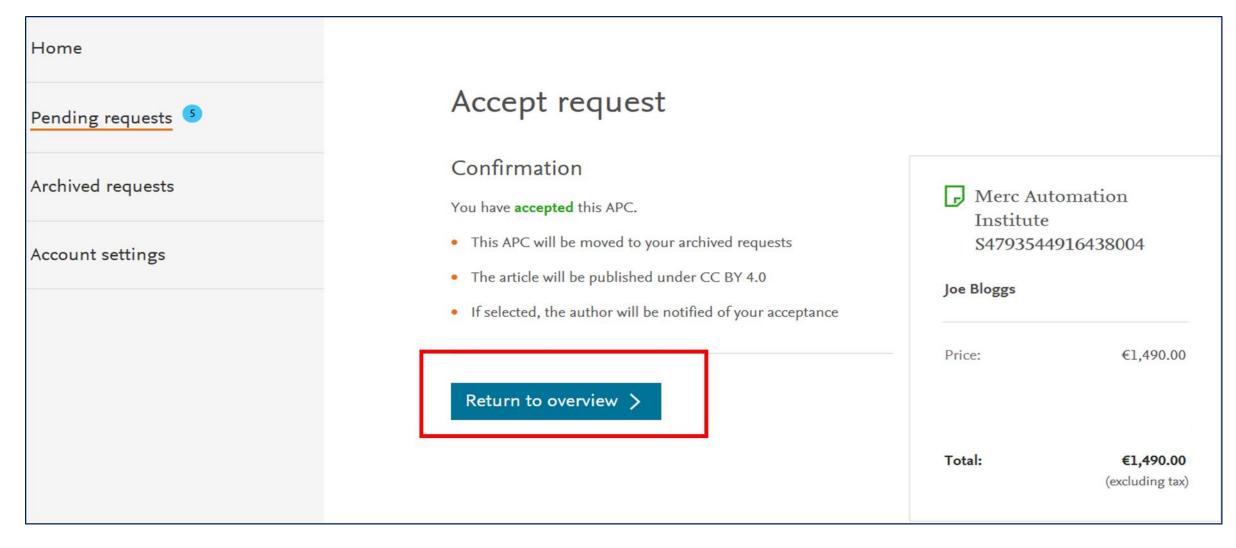
Step 2.1 – Accepting Requests and P.O. number

If required, fill in the P.O. number



To notify the author click on the box and confirm the terms of business to accept the APC.







This final step confirms the acceptance and to notify the author of the payment.



Dear Yemi Sebastian

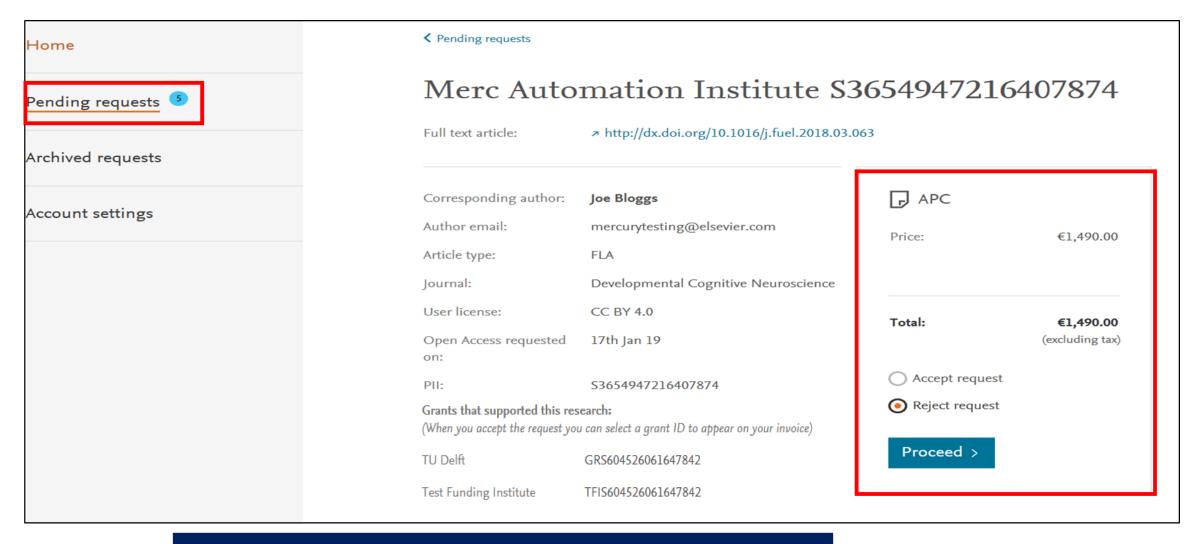
We are pleased to confirm that Vitalija Tatur, of Clark Regional Medical Center approved payment of the Article Publishing Charge for, Effects of global warming on mice, PII number S0016236118305453.

Kind regards

Researcher Support

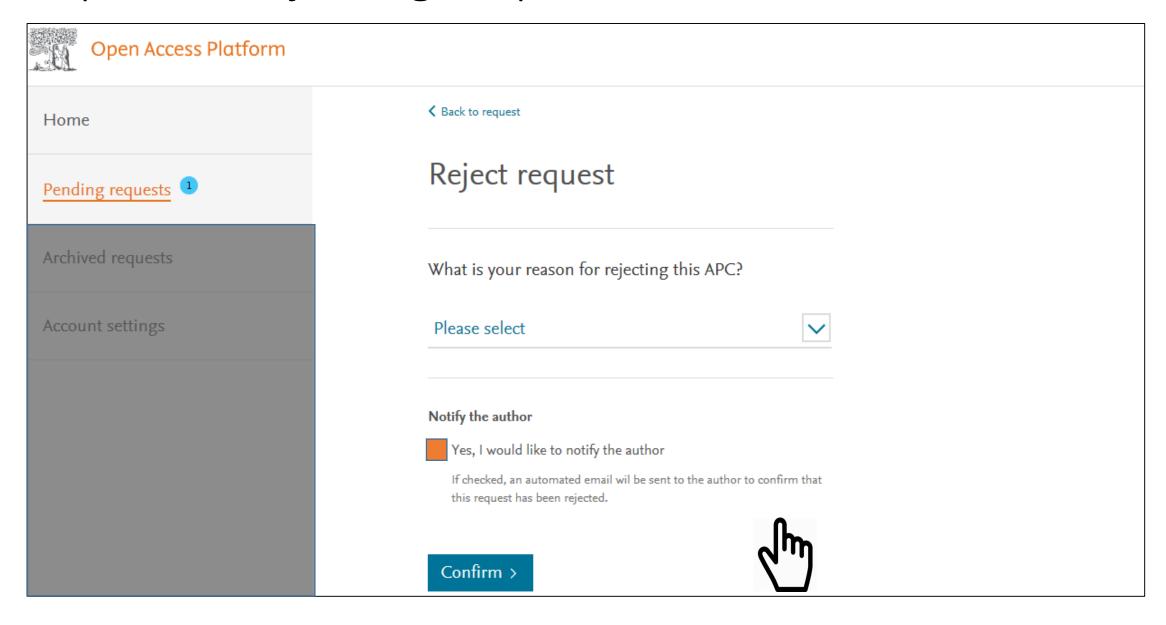
ELSEVIER

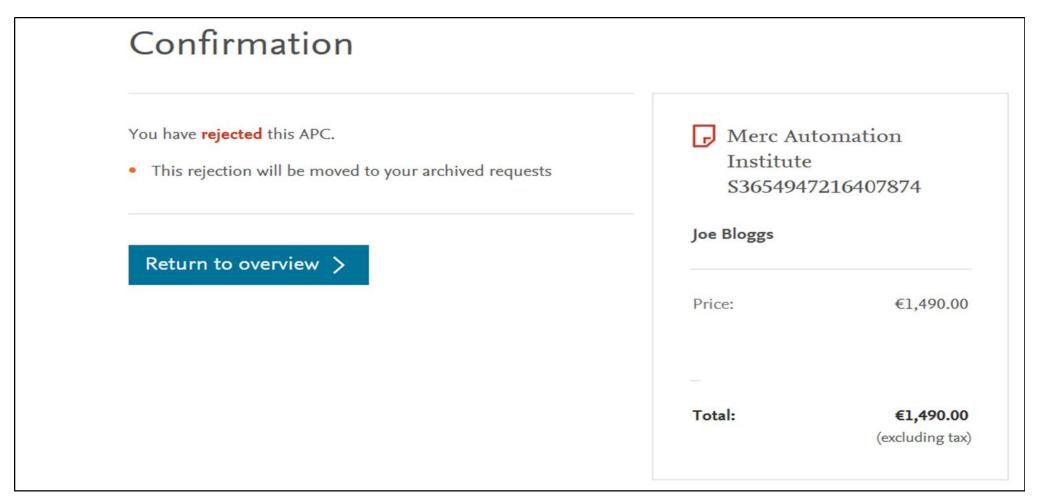
An email notification is sent to the author acknowledging that the payment is approved.



Rejecting the publishing charge can be actioned through the Open Access Platform. Click on reject request to start the process of notifying the author and invoicing









You will receive confirmation that you are about to reject the authoring processing charge (APC) . This will notify Elsevier to invoice the author directly and NOT the institution.



Dear Yemi Sebastian

Vitalija Tatur, of Clark Regional Medical Center rejected paying the article publication charge for your article titled, Effects of global warming on mice, PII number S0016236118305453. The rejection reason provided was, Grant number not supplied / recognised.

Please contact the institution directly if you have questions regarding their decision.

Elsevier will allow seven days for you to discuss this with your institution before issuing you with an invoice to the address that you provided at submission. If the address details need to be amended, you need to advise of any VAT / Tax registration or exemption details, or if the rejection is overturned by your institute, please contact our Researcher Support team.

Kind regards

Researcher Support

ELSEVIER

If selected an email is sent to the author confirming that the payment is rejected with instructions on the next steps

Step 2.3 – Archived Requests

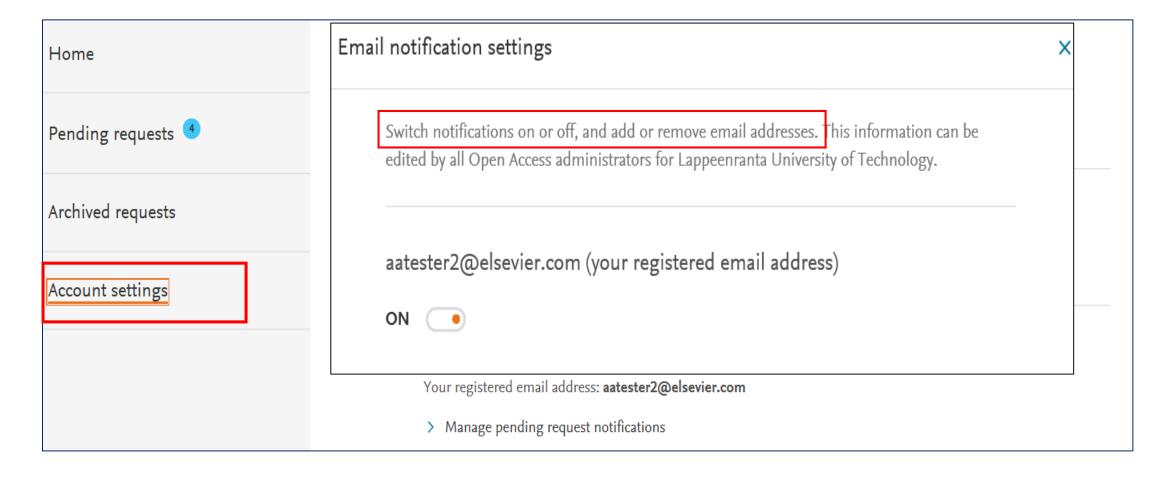
You can now review and download all previous submissions.





To review previous acceptances and rejections click on archived requests.

Step 2.4 – Account Settings





3 Steps to your Open Access Dashboard

- Accessing your Open Access Dashboard
- Managing your Dashboard
- How we can support you

Empowering Knowledge[™]



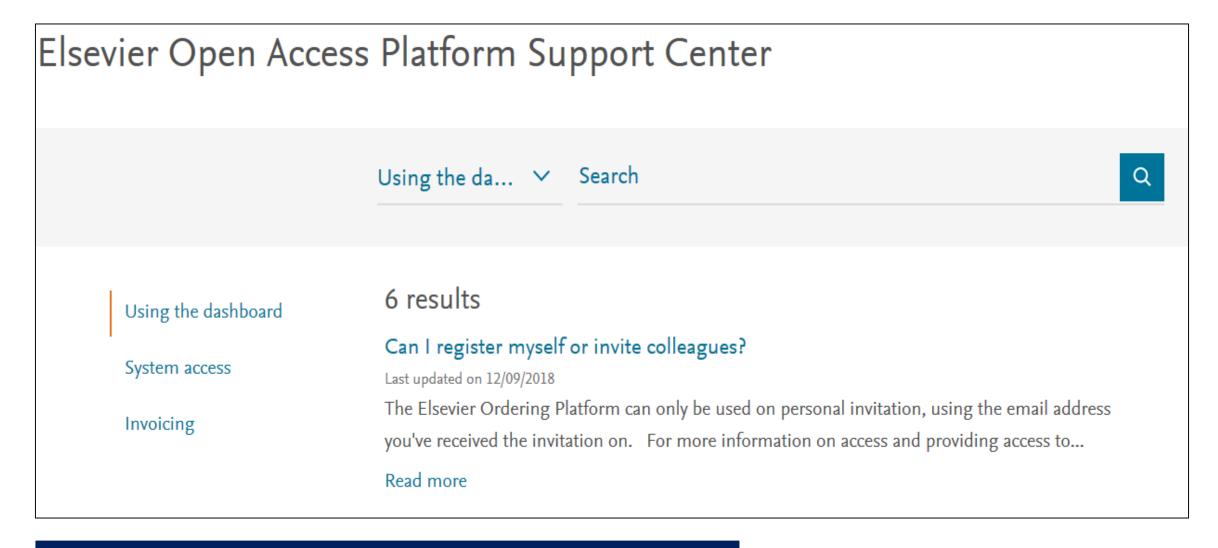
Step 3 – How we can support you



If you need any support using the Open Access Platform then we have a dedicated resources centre set up. Click on the help option

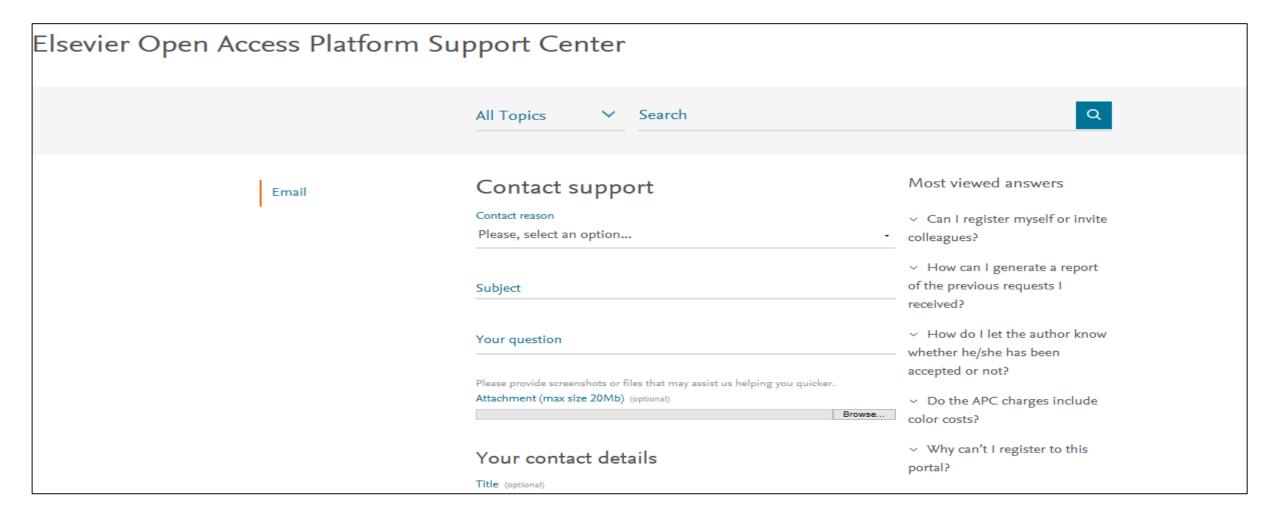


Step 3 – How we can support you



FAQ's are posted on Open Access Platform Support Centre. These are managed by our Researcher Support Team

Step 3 – How we can support you





If you can't find the answer from the FAQ's then please complete the online form and our Researcher Support Team will follow up with you.

Resources and Contact Details

 For further resources on the Open Access Platform including a list of FAQ's please go to

https://service.elsevier.com/app/answers/list/c/15686/supporthub/eoap/

Making it easier to work with us

Making it simpler for you to manage the article publishing charges

Allowing you to track and manage in real time

Enabling you to access your data when you need it

Empowering Knowledge™

